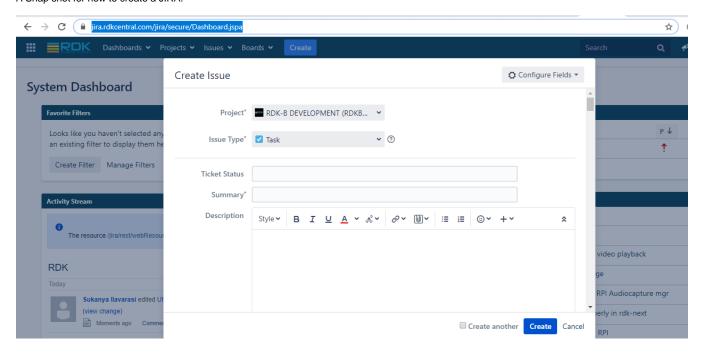
# **JIRA Guidelines**

- Where to Create a JIRA ticket
- JIRA Guideline for Patches Contributions
- JIRA Guideline for New Feature Contribution
  - Mandatory information
    - Project
    - Issue Type
    - Ticket Status
    - Summary
    - Description
  - Supplementary Information

### Where to Create a JIRA ticket

- · Log in to JIRA https://jira.rdkcentral.com/jira/secure/Dashboard.jspa using rdkcentral credentials
- Create a JIRA ticket under RDKDEV (for Video) or RDKBDEV (for Broadband).
- Click on the Create button

A Snap shot for how to create a JIRA.



## JIRA Guideline for Patches Contributions

Issue type corresponds to the type of contributions we are making. The following issue types can be possible for patches contribution Incident - Build failure incident issues with the code verification steps such as Black duck scan, Jenkins verification etc.

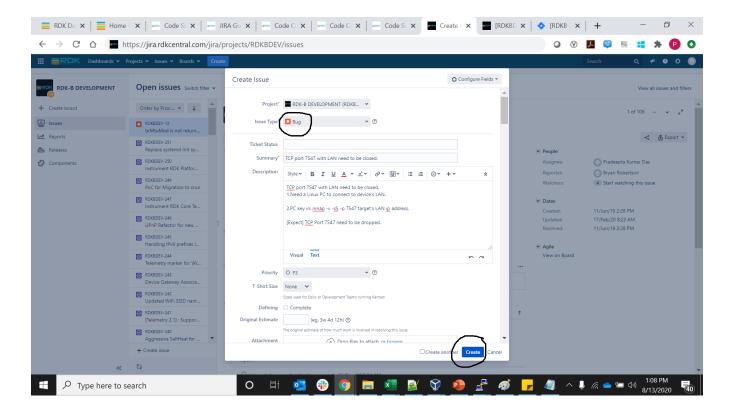
Bug - Bugs in existing component code. To report a bug, users must create a ticket with type Bug and provide as much information as possible, including:

- A clear and concise description of the bug
- Steps to reproduce the bug
- The expected behavior
- The actual behavior
- Any relevant screenshots, logs or videos

Task - An individual task which may be part of enhancement of existing feature, etc. Improvement - Improvements such as code refactoring or enhancements in current code.

Summary and Descriptions are mandatory fields need to be filled.

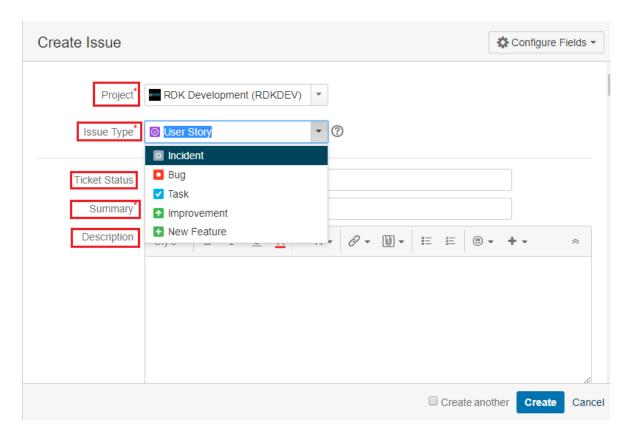
Click on Create button to Create a new JIRA. Sample example is provided below.



## JIRA Guideline for New Feature Contribution

A feature contribution should follow after creating an appropriate JIRA project. This will present a clear picture about the architecture, testing details and other information which will be helpful during the acceptance process of the contribution.

## Mandatory information



### 1. Project

For Video & build system (Yocto) related contributions, the ticket should be created under RDKDEV. For broadband, the ticket should be created under RDKBDEV project.

### 2. Issue Type

New feature - New feature contributions.

#### 3. Ticket Status

Status should be initially Open, and transitioned to the appropriate value while the contribution is being worked on.

#### 4. Summary

A brief summary about what we are trying to contribute

### 5. Description

A descriptive information about the contribution should be present so that component developers & architecture team can do assessment of the feature. Below details are desirable if the contribution is a new feature or having an significant impact on the current architecture.

#### **Solution Overview**

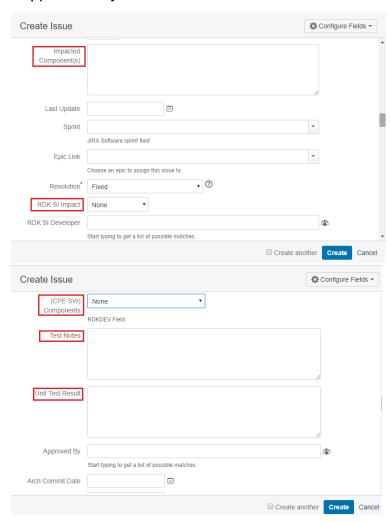
Brief introduction on what the current system lacks & what needs to be done:

- 1. Individual task/highlighted point #1 brief description.
- 2. Individual task/highlighted point #2 brief description.

#### **Architecture Checklist**

```
The following items should be considered/addressed in the documentation for any RDK design initiative
JIRA Update Checklist
The following JIRA fields MUST be filled in to be considered "Definition Complete":
* RDK SoC, RDK OEM - populate these fields for any user story where we have dependency on OEM and/or SoC
to perform work in the completion of this user story. Select all that apply, or "None" if there is no
dependency.
* OEM/SoC Impact Details - description of impact (or "see Solution Overview" if included in the
architecture specification)
* Platforms - ensure correct list of devices
* Validation - type of testing
* Regression - is regression required?
* Impacted Party - Comcast Only, Syndication, etc.
* Dependency - Internal/External
* Description - Solution Overview and Architecture Checklist
Testing impact/Guidance
* Impacted modules
* Test process
Automated Testing
* Automation test procedure.
Diagnostics, Telemetry and Logging
* N/A
Outbound Network Connections
* Does this component make outbound connection requests?
* If yes, do the connection requests retry in the case of failure?
** Do the repeated requests use an exponential back-off?
** If a maximum back-off has been defined, is it greater than 10 minutes?
Security
* For Security Review - Do feature elements:
** make any changes to network port assignments?
** change iptables rules?
** require credentials, passwords, secret data?
** make any changes to our network connections?
** connect to new services or servers?
** use data input from users or external tools?
** use any cryptographic functions?
** create or disclose proprietary or sensitive Co. or device data?
** properly log operational and configuration changes?
** If possible describe what could happen if feature elements are: 
*** spoofed?
*** tampered with?
*** used by an unauthorized actor?
** Advanced questions (optional)
*** what happens if a record of actions taken is destroyed?
*** what happens if an attacker attempts to DOS with the feature?
SI Concerns
* Yes/No/Any
Performance expectations
* Yes/No/Any
Timing consideration
* If Any.
```

# Supplementary Information



- 1. Impacted component(s) Fill in list of impacted RDK components
- 2. RDK SI Impact System Integration impacts
  3. CPE SW Components Component names.
- 4. Test Notes Describe what tests are performed to validate this contribution and the procedure.
- 5. Unit Test Result Description.